

JOHN SMITH

Account Number: 1234 5678 910 **Service Address:** 123 MAIN ST

NEWARK DE 19702

\$0.00

\$42.64

JANUARY 2024

Billing Period: 12-27-2023 to 1-26-2024

Bill Issue Date: 1-26-2024

ELECTRIC & GAS BILL SUMMARY

Balance as of Jan 27, 2024

Gas Supply

Previous Balance \$704.99

Payment(s) Received *Thank you* \$704.99–

 Delivery
 \$147.84

 Electric
 \$73.02

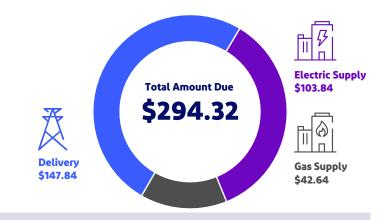
 Gas
 \$74.82

 Electric Supply
 \$103.84

Total Amount Due by Feb 20, 2024

\$294.32

To view your usage, see the Electric & Gas Details portion of this bill or log into your account at delmarva.com.



CONTACT US

Customer Service (7 a.m. - 7 p.m.)

TTY English

1-800-232-5460

TTY Spanish

1-877-335-7595

Electric Emergencies & Outages (24 hrs)

Natural Gas Emergencies (24 hrs)

¿Problemas con la factura?

1-800-375-7117

Additional messages may be on the last page of your bill.

delmarva.com/ContactUs

Please tear on the dotted line below. Invoice Number: 000000000001

Page 1 of 4

Return this coupon with your payment made payable to Delmarva Power.

Account number

1234 5678 910

Total amount due by Feb 20, 2024

\$294.32

99999999 99 AB 9 999

9A99999

JOHN SMITH 123 MAIN ST NEWARK DE 19702 Amount Paid:





PO BOX 13609 PHILADELPHIA PA 19101

ուկիրգորեցիիկիկիկիկիկինիրենկիկինի

JOHN SMITH

Account number: 1234 5678 910

Your electric and gas bill for the period **December 27, 2023 to January 26, 2024**

Details of your Electric Charges

Meter	Energy	End	Start	Number	Total
Meter	Energy	Ena	Start	Number	iotai
Number_	Type	<u>Date</u>	<u>Date</u>	Of Days	<u>Use</u>
1ND123456789	Use (kWh)	Jan 26	Dec 27	31	1010
		Reading	Reading	Multiplier	
		159105	158095	1	

Your meter records electric energy use in hourly intervals. Your bill is the total of all hourly intervals recorded during your billing period.

End and start date kWh meter readings are provided for informational purposes only. Please visit My Account at delmarva.com to view your energy use data.

Your next bill	period is scheduled	d to end on Fe	ebruary 27, 2024

Delivery Charges: These charges reflect the cost of bringing electricity to you. Current charges for 31 days, **winter rates in effect.**

Type of charge	How we calculate this charge	Amount(\$)
Customer Charge		15.04
Distribution Charge	First 500 kWh X \$0.0478930 per kWh	23.95
Distribution Charge	Last 510 kWh X \$0.0478930 per kWh	24.43
Low Income Charge	1010 kWh X \$0.0000950 per kWh	0.10
Green Energy Fund	1010 kWh X \$0.0003560 per kWh	0.36
Renewable Compliance C	harge:	
Wind & Solar	1010 kWh X \$0.0048713 per kWh	4.92
Qualified Fuel Cells Distribution System	1010 kWh X \$0.0033750 per kWh	3.41
Improvement Charge	at 1.2%	0.76
Energy Efficiency Surcharg	ge 1010 kWh X \$0.0000495 per kWh	0.05
Total Electric Delivery C	harges	73.02

Electric Summary Balance from your last bill Payment Jan 11	\$510.36 \$510.36-
Total Payments	\$510.36-
Electric Charges (Residential Service)	\$176.86
New electric charges	\$176.86
Total amount due by Feb 20, 2024	\$176.86

Page 2 of 4

☐ Check here to enroll in the Direct Debit plan	Sign and date here	

By signing here, you authorize Delmarva Power to electronically deduct the amount of your monthly bill from your checking account each month. The check you send with this signed authorization will be used to set up Direct Debit. You understand that we will notify you each month of the date and amount of the debit, which will be on or after the due date stated on your monthly bill. You understand that to withdraw this authorization you must call Delmarva Power. You understand that Delmarva Power does not charge for this service, but that your bank may have charges for this service.

Electronic Check Conversion

When you provide a check as payment, you authorize us either to use information from your check to make a one-time electronic fund transfer from your account or to process the payment as a check transaction.

December 27, 2023 to January 26, 2024

Both the "Wind & Solar" and "Qualified Fuel Cell" portions of the Renewable Compliance Charge above provide compliance required by Delaware's Renewable Energy Portfolio Standards Act. The Qualified Fuel Cells provide customers with approximately 30% of that compliance annually. For more on renewable and clean energy, visit delmarva.com/repsa.

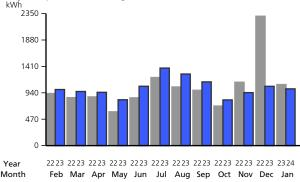
Supply Charges: These charges reflect the cost of producing electricity for you. You can compare this part of your bill to offers from competitive suppliers. The class average annual price to compare is 10.65 cents per kWh.

Billing Period: Dec 27, 2023 to Jan 26, 2024 (31 days)

Type of charge	How we calculate this charge	Amount(\$)
Transmission Capacity		
Charge	3.70 kW X \$6.4378378 per kW	23.82
Standard Offer Service		
Charge	First 500 kWh X \$0.0792200 per kWh	39.61
Standard Offer Service	1	40.44
Charge	Last 510 kWh X \$0.0792353 per kWh	40.41
Total Electric Supply Cha	irges	103.84
Total Electric Charges - Residential Service		176.86

Your monthly Electricity use in kWh

Daily temperature averages: Jan 2023: 43° F Jan 2024: 37° F



Please visit My Account at delmarva.com to view your daily and hourly energy used during this billing period.

Details of your Gas Charges

Meter Number Energy Type	Current <u>Reading</u>	Previous <u>Reading</u>	<u>Difference</u>	Multiplier	Total <u>Use</u>
A12345678BCD	Jan 26	Dec 27			
Use (CCF)	005177	005078	99	1	99
	(actual)	(actual)			

Your next meter reading is scheduled for February 27, 2024

Delivery Charges: These charges reflect the cost of bringing gas service to you. Current charges for 31 days, **winter rates in effect.**

Gas Summary Balance from your last bill Payment Jan 11	\$194.63 \$194.63-
Total Payments	\$194.63-
Gas Charges (Residential Gas Space Heating)	\$117.46
New gas charges	\$117.46
Total amount due by Feb 20, 2024	\$117.46

JOHN SMITH

Account number: 1234 5678 910

Your electric and gas bill for the period

December 27, 2023 to January 26, 2024

Type of charge	How we calculate this charge	Amount(\$)
Customer Charge		15.00
Distribution Charge	99 CCF X \$0.6025253 per CCF	59.65
EDIT Credit 6 Year - CCF Distribution System	99 CCF X \$0.0242424- per CCF	2.40-
Improvement Charge	at 3.56%	2.57
Total Gas Delivery Charg	ges	74.82

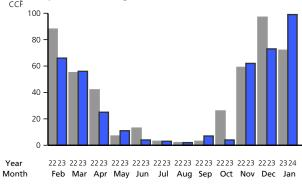
Supply Charges: These charges reflect the cost of producing gas service for you.

Billing Period: Dec 27, 2023 to Jan 26, 2024 (31 days)

Type of charge	How we calculate this charge	Amount(\$)
Gas Cost Charge	99 CCF X \$0.4307100 per CCF	42.64
Total Gas Supply Charges		42.64
Total Gas Charges - Residential Gas Space Heating		117.46

Your monthly Gas use in CCF

Daily temperature averages: Jan 2023: 43° F Jan 2024: 37° F



Please visit My Account at delmarva.com to view your daily and hourly energy used during this billing period.

Find helpful storm preparation and power outage information at delmarva.com

You can access the Delmarva Power Delaware electric and/or gas tariffs at delmarva.com/tariffs.

Learn how to save energy and money by registering for MyAccount at www.delmarva.com.

Your smart meter is read wirelessly. Visit My Account at delmarva.com to view your daily and hourly energy usage.

You can help a Delmarva customer in need of assistance with their energy bills by contributing to the Good Neighbor Energy Fund. Simply pay exactly \$1.00 over your Delmarva bill amount and that dollar will be contributed to the Good Neighbor Energy Fund administered by a 501(c)3 non-profit organization in your community. Contributions must be exactly \$1.00 over the billed amount; amounts over \$1.00 will result in a credit to your account. Delmarva Power will also contribute \$1.00 to the fund for every \$3.00 in customer donations, up to \$70,000.